

# Redexis

2023 Full Year Results

### **Disclaimer**



This document has been prepared exclusively by Redexis, S.AU. and is strictly confidential and is being furnished solely for information purposes. It shall be not reproduced or redistributed to any person, and it shall be not published, in whole or in part, for any purpose.

All statements other than statements of historical fact included in this document, including, without limitation, those regarding any party's intentions, beliefs, and statements that are generally identified by the words "expected", "potential", "estimates" and similar expressions are forward-looking statements. Those forward-looking statements involve various known and unknown risks, uncertainties and other factors could lead to material differences between the actual future results, financial situation, development or performance of the Company and those forward-looking statements (expressed or implied) contained herein. These forward-looking statements are based on numerous assumptions. Forward-looking statements are not guarantees of future performance and actual results may differ materially from those made in or suggested by the forward-looking statements contained in this document.

The distribution of this document in other jurisdictions may be prohibited; therefore, the recipients of this document or anybody accessing a copy of it must be warned of said restrictions and comply with them.

No reliance may be placed for any purposes whatsoever on the information contained in this document or any other material discussed in this document, or on its completeness, accuracy or fairness. The information and opinions contained in this document and any other material discussed in this document are provided as at the date of this document and are subject to change without notice. This document has not been approved by any regulatory authority. Furthermore, the information contained in this document has not been independently verified and neither Redexis, S.A.U. nor any other party is under any duty to update or inform of any changes to such information. No representation or warranty, express or implied, is made as to the truth, fullness, accuracy, reasonableness or completeness of the information or opinions contained herein (or whether any information has been omitted from the document). In addition, no responsibility, obligation or liability (whether direct or indirect, in contract, tort or otherwise) is or will be accepted in relation to such information or opinions or any other matter in connection with this presentation or its contents or otherwise arising in connection therewith.



- 1. Highlights
- 2. Operational review
- 3. Financial review
- 4. Conclusions



- 1. Highlights
- 2. Operational review
- 3. Financial review
- 4. Conclusions

### **Highlights**



Sustained growth on most accretive segments, gradual volumes recovery

Cash generation profile, discretionary CAPEX consistent with financial performance

Proactive debt management, fully funded with strong liquidity position

Commitment to ESG and Investment Grade

- New 22k connection points added
- Volumes performing better than the sector:
  - Industrial +20,4% (sector +3,8%) after the recovery of cogeneration volumes and consumption from new clients
  - Tertiary and residential volumes -5,3% (sector -7%), in an unusually warm year
- Contracted 1.230 GWh annualized demand in new industrial and tertiary clients. Signed +499 new T&I contracts
- Proactive promotion of renewable gas injection projects
- Revenue €260,5m, -3,3% YoY, affected by (i) unusually high winter temperatures (ii) 21-26 remuneration framework
- €162,3m EBITDA, -4,7% YoY positive contribution from growth in most accretive segments and cost management
- Cash conversion above 90% EBITDA
- Free Cash Flow growth of +60,3% to deleverage and improve liquidity position
- Fully funded no upcoming maturities in the short term
- Solid liquidity position of €392m available to cover business financial needs together with own cash generation
- Redexis waived the drawdown of €75m under the term loan facility, no further funding needs in the medium term
- Recognition of ESG achievements: Improvement of Moody's ESG score, maintaining the maximum award "Advance" and 95/100 score GRESB rating
- Fulfilment of KPI features of the ESG-linked facilities allowing to enhance the financial cost
- S&P affirmed investment grade rating BBB- outlook stable in September 2023



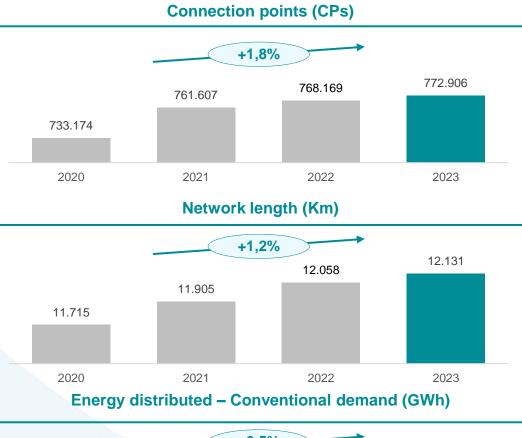
- 1. Highlights
- 2. Operational review
- 3. Financial review
- 4. Conclusions

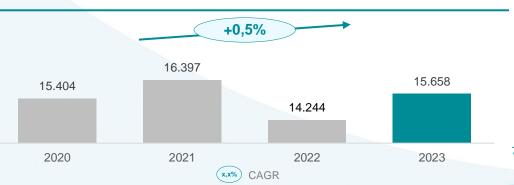


Operating highlights (FY)  Distribution Connection Points  Natural Gas (P<4b) # LPG (*) # Natural Gas (P>4b) # Total #  Municipalities served # Network length Distribution network Kr Transmission network Kr			0,2%
Natural Gas (P<4b) ## LPG (*) ## Natural Gas (P>4b) ## Total ## Municipalities served ## Network length Distribution network Kr Transmission network Kr	116.2 3	258 116.537	0,2%
LPG (*) # Natural Gas (P>4b) # Total # Municipalities served # Network length Distribution network Kr Transmission network Kr	116.2 3	258 116.537	0,2%
Total # Municipalities served # Network length Distribution network Kr Transmission network Kr	3		,
Total # Municipalities served # Network length Distribution network Kr Transmission network Kr			3 (1,5%)
Network length Distribution network Transmission network Kr	/ OO. I	69 772.906	
Distribution network Kr Transmission network Kr	8	929	
Transmission network Kr	_ "		
	n 10.4	113 10.486	0,7%
Total	n 1.6	645 1.645	0,0%
Total Kr	n 12.0	58 12.132	0,6%
Energy distributed		<sup>11</sup> =	
P<4b GW	/h 5.7	<b>7</b> 93 5.487	(5,3%)
LPG GW	/h 5	534 566	6,0%
4b <p<60b< td=""><td>/h <b>7.</b>9</td><td>9.604</td><td>21,3%</td></p<60b<>	/h <b>7.</b> 9	9.604	21,3%
Conventional demand GW	/h 14.2	244 15.658	9,9%
P>60b GW	/h <b>14.</b> 6	649 15.432	5,3%
Total demand GW	/h 28.8	31.089	7,6%

(\*) CPs integrated at the end of each period. In 2022, there were 2,407 CPs pending integration in 83 municipalities

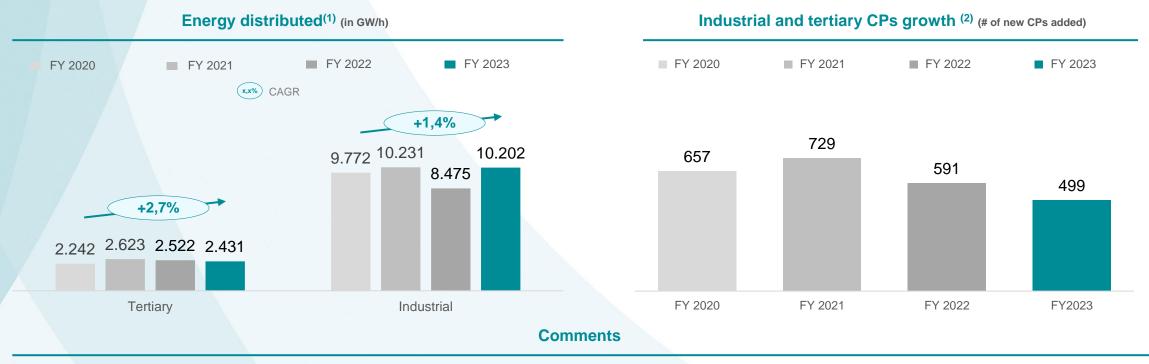
- Added 22k new gross connection points, resulting in 5k net connections points added in 2023. +0,6%YoY
- Year of record high temperatures, resulting on -5,3% residential and tertiary volumes drop, below the sector's -7%
- Industrial volumes growth of +21,3% after the recovery of cogeneration volumes and consumption from new industrial client connections
- 929 municipalities served
- Commissioned 2 biomethane injection points into Redexis networks. Advanced status of hydrogen blending project in Baleares







Industrial and tertiary segments

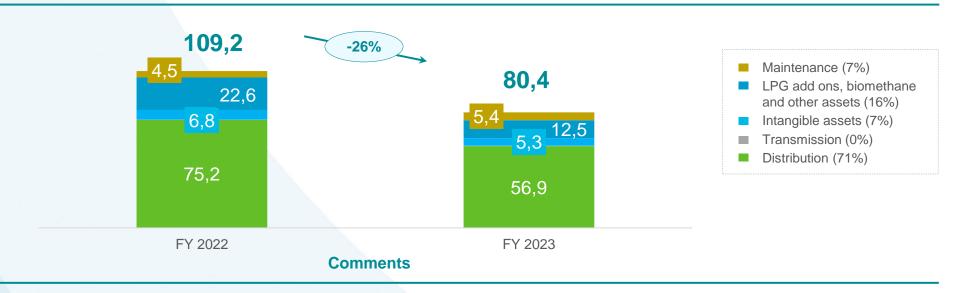


- Industrial energy volumes reached 10.202 GWh, driven by the recovery of cogeneration volumes and the connection of new industrials (+20,4% YOY vs sector's +3,8%)
- Tertiary volumes reached 2.431 GWh, -3,6% YOY, under the effect of high temperatures
- Strong tertiary & industrial contracting performance adding +1.230GWh annualized volumes and 499 new connections



Capex

#### **CAPEX breakdown**



- Investments of €80,4m consistent with commercial activity
  - Discretional capex +90%
  - Focused on distribution and on highest cash conversion segments: industrial and existing networks' saturation
  - Lower investments in LPG business, once most of add-ons have been integrated
- Maintenance capex c.7% of total capex
- Intangible capex: digitalisation investments to improve operational efficiency

## Operational review – gas networks



Commissioned two biomethane injection points for third parties: Galivi in Murcia and Biolvegas in Soria



households

### Operational review – gas networks



Execution of hydrogen pipeline and injection point into gas networks in Baleares

### Hydrogen pipeline and injection point – Injection unit + pipeline + blending point



### **Province of Baleares**

(Baleares)















- Project consisting on the execution of:
  - The first H<sub>2</sub> pipeline in Spain that will transport 100% green hydrogen
  - A green hydrogen injection point into Balearic islands transmission network
- Redexis, first to obtain authorization from MITECO for a H<sub>2</sub> blending point
- Supported by "Fuel Cells and Hydrogen Joint Undertaking" (FCH JU) of the European Commission

### Operational review – renewable gas

Hydrogen projects to contribute to net zero emissions

#### **Project example**

### Development of green hydrogen production plant – Garray project in Soria



#### **Province of Soria** (Castilla y León)



#### Renewable generation





#### **Green hydrogen production**



- Redexis was awarded the construction of an electrolyser plant by a public body of Castilla y León (SOMACYL)
- The hydrogen production plant has a capacity of 2.5 MW (PEM) with a H2 production target of 300Tn/year
- The plant is estimated to avoid CO2 emissions of up to 2,000 Tn/year.
- First hydrogen production plant in Castilla y Leon, with applications in industrial and mobility, allowing to develop local areas
- Met the committed commissioning dates







### Contributing to carbon neutrality through renewable gases and hydrogen











- The hydrogen production plant will have a capacity of 10.0 MW (PEM) with a H2 production target of 1.500Tn/year
- Hydrogen production for industrial (steel industry) and mobility use of the Consortium
- Awarded under the NextGen EU through the Spanish "Programa H2 Pioneros"















- · Supported under "Science and Innovation Missions" programme and subsidised by the CDTI and Next GenerationEU fund
- · Redexis role: storage of green hydrogen in the form of ammonia





- Aim to create a green hydrogen value chain in Barcelona, enabling citizens to benefit of H2 and create inclusive ecosystem for SMEs
- Redexis to eventually develop associated infrastructures, including hydrogen refuelling stations in locations in the metropolitan area of Barcelona
- · Initial proposed production of green hydrogen from 20 MW of electrolysis capacity to increase over time
- Awarded under the NextGen EU through the Spanish "Programa H2 Pioneros"

· Redexis to provide experience on transmission and distribution networks















**Membership** 

European Clean Hydrogen Alliance





















- · A systematic validation approach at various hydrogen admixture levels into high pressure grids
- Study of the impact that high levels of hydrogen could have on the gas infrastructure, its components and its management.

Supported by the Spanish Ministry under "Science and Innovation Missions" programme and subsidised by the CDTI

Seeks to design and validate Spain's first offshore plant for generating, storing and distributing green hydrogen.

· Testing the performance of the natural gas infrastructure according to the injection of different levels of H2 and different operating conditions

Simultaneously developed in six Spanish autonomous regions bringing about technological synergies and national scientific capabilities

Redexis to provide experience on gas networks repurposing and on transmission and distribution networks













Andalusian hydrogen cluste



- Study of the impact on the gas infrastructure, its components and its management for hydrogen injection in the current networks
- · Redexis to provide an inventory of network materials, technical codes review and materials test



· Focus areas: (i) map European gas infrastructure in materials, components, technology, and their readiness for hydrogen blends; (ii) define methods and technologies for multi-gas network management and (iil) propose best practices for handling hydrogen into networks



- Covers the entire value chain of the process, from the production and conditioning of gas flows to their final impact on consumers,
- Proposing the digitalisation and automation of the different stages and technologies involved in the process and using CFD models to predict flow
- Redexis to define tech specs of injection points and identify network points for H2 and natural gas separation









**\*** 

Redexis contribution to local economy

**CAPEX** 

+1.300<sub>Em</sub>

in the last 10 years

**Employment** 

+3.000

indirect employment

Geographic presence

+80%

of Spanish provinces

Tax & Social contribution

**+12**<sub>€m</sub>

paid in 2023

Generating economic growth

**Development of rural areas** 

Accessibility to renewable energy sources

Tax & Social contribution

Redexis has averaged investments of more than € 150m/year over the last 10 years, becoming key to the development of Spain' gas infrastructure and enabling the development of renewable gases

Network of 12.600 km reaching c.1.000 municipalities (presence in 80% of Spain provinces), allowing investments to flow through rural areas, generating +3.000 indirect employment (+1.000 in rural areas)

Redexis penetration provides access to alternative and affordable energy sources that allow the substitution of more polluting energies and access to carbon neutral and renewable energy sources.

In 2022, Redexis totalled €12,3m tax and social contributions, representing 40% of the Group's net result (excluding tax & social payments)



- 1. Highlights
- 2. Operational review
- 3. Financial review
- 4. Conclusions

#### **Business Income Statement**

P&L account (in € m)	FY 2022	FY 2023	%change
Regulated distribution revenues	106,7	104,6	(2,0%)
Other regulated distribution revenue	29,2	27,1	(7,2%)
Regulated transmission revenue	59,1	52,4	(11,4%)
Regulated LPG business	38.6	39.9	3.4%
Other operating Income	21,6	22,3	3,2%
Self-constructed non-current assets	14,3	14,4	0,7%
Total Revenue, other income and scnca	269,4	260,5	(3,3%)
Supplies	(46,2)	(43,8)	(5,2%)
Employee benefits expense	(25,8)	(26,9)	4,1%
Other recurrent operating expenses	(27,1)	(27,5)	1,6%
<b>Total operating expenses</b>	(99,1)	(98,2)	(0,9%)
EBITDA	170,3	162,3	(4,7%)
EBITDA margin (%)	63,2%	62,3%	(0,9 p.p.)
EBITDA Margin ex LPG dilution (%)	71,4%	70,6%	(0,9 p.p.)
Depreciation and amortisation	(100,8)	(103,3)	2,5%
Impairment losses on non-current assets	(1,0)	(1,0)	7,5%
Other non-recurrent operating expenses	(0,7)	0,6	n.a.
Result from operating activities	67,8	58,6	(13,6%)
Finance profit/loss	(29,2)	(35,5)	21,8%
Result of investment accounted by equity method	<b>-</b> k	(0,0)	n.a.
Profit before income tax	38,6	23,0	(40,4%)
Income tax (expense)/revenue	(10,2)	(5,4)	(47,7%)
Profit/loss for the year	28,4	17,7	(37,7%)
Result attributable to owners of the Parent	28,4	17,1	(39,8%)
Result attributable to non-controlling interests	0,0	0,6	n.a.



#### **Comments**

- €162,3m EBITDA, -4,7% YoY due to unusually high temperatures and the effect of the '21-'26 remuneration framework
- Distribution decreased -2,0% YoY. Growth strategy on network saturation and new industrials volumes, together with recovery of industrial demand, partially offset lower demand on residential and tertiary demand because of extraordinary conditions, and regulatory framework.
- Transmission -11,3% YoY as a result of remuneration framework and no new incentives to the execution of remunerated IT projects like in 2022
- LPG business performed +3.4% YoY driven by recently added installations
- Cost management offsetting inflationary effects, sustaining organic growth activity levels in a backdrop conditioned by warm weather and regulatory reform effects
- Financial result increased by €6,3m, due to the drawdown of €75m of the term loan for the whole year (signed in June 2022) and Euri, being 85% of total debt fixed-rate
- Net result of €17,7m

#### **Business Cash Flow**

FY 2022	FY 2023	%change
170,3	162,3	(4,7%)
(0,7)	0,9	(224,3%)
(1,5)	(1,7)	11,8%
(12,1)	(8,9)	(26,3%)
156,0	152,6	(2,2%)
(40.0)	(4.4)	(00.00()
, ,	, , ,	(92,6%)
` '	, ,	(3,7%)
(8,4)	(4,6)	(45,5%)
35,3	56,5	60,3%
, ,	` '	26,3%
0,3	0,7	145,5%
8,7	23,2	168,3%
0.0	(2.2)	200
II .	,	n.a. (113,2%)
III	(0,3)	(110,2%)
` '	0.8	(64,8%)
_	•	(6,6%)
		(91,5%)
41,0	11,2	(72,7%)
40,1	81,1	102,1%
81,1	92,3	13,8%
	170,3 (0,7) (1,5) (12,1) 156,0 (18,8) (93,5) (8,4) 35,3 (26,9) 0,3 8,7  0,0 64,5 (31,9) 2,4 (2,2) (0,5) 41,0 40,1	170,3 162,3 (0,7) 0,9 (1,5) (1,7) (12,1) (8,9) 156,0 152,6 (18,8) (1,4) (93,5) (90,1) (8,4) (4,6) 35,3 56,5 (26,9) (33,9) 0,3 0,7 8,7 23,2  0,0 (2,3) 64,5 (8,5) (31,9) - 2,4 0,8 (2,2) (2,1) (0,5) (0,0) 41,0 11,2 40,1 81,1



#### **Comments**

- -4,7% EBITDA growth YoY
- Net change in WC consistent with revenue performance coming from winter high temperatures
- Sustained high cash conversion +90%
- Delivering strong Free Cash Flow performance of +60,3% driven by lower LPG expenditure, once last add-on acquisition are being integrated, and discretionary CAPEX, tuned to commercial activity and focus on high cash-conversion clients
- Net interest +€7m due to annualization of +€75m TL disposal and Euribor performance, being 85% of total debt fixed-rate
- YoY 2,6x cash generation ex-financing activities devoted to deleverage and enhance liquidity position

### Balance sheet

Assets (in € m)	FY 2022	FY 2023	
Property, plant and equipment	1.324,5	1.295,9	
Goodwill	219,2	228,5	
Other intangible assets	561,8	560,4	
Right of Use Assets	8,6	8,7	
Trade and other receivables	7,9	10,0	
Shareholdings accounted by equity method	0,0	2,4	
Non-current financial assets	1,6	1,7	
Total non-current assets	2.123,5	2.107,7	
Inventories	13,3	13,1	
Trade and other receivables	63,8	87,6	
Other current financial assets	0,1	0,1	
Other current assets	2,2	1,3	
Cash and cash equivalents	81,1	92,3	
Total current assets	160,5	194,4	
Total assets	2.284,0	2.302,1	



Shareholders' equity and liabilities (in € m)	FY 2022	FY 2023	
Equity attributable to equity holders of the	566,8	584,4	
parent company	•	·	
Non-controlling interest	0,0	0,0	
Total equity	566,8	584,4	
Defermedia	04.4	00.4	
Deferred income	21,1	22,4	
Long term liabilities (on-loan/Bonds)	993,7	995,7	
Loans and borrowings (Banks)	470,2	452,7	
Other financial liabilities	8,8	9,3	
Deferred tax liabilities	105,1	106,8	
Provisions for employee benefits	0,1	0,1	
Other provisions	3,1	5,4	
Total non-current liabilities	1.602,1	1.592,4	
Short term liabilities (on-loan/Bonds)	12,5	12,5	
Loans and borrowings (Banks)	14,2	24,4	
Fixed asset suppliers	39,2	26,6	
Trade and other payables	41,9	54,4	
Current income tax liabilities	1,8	1,4	
Provisions for employee benefits	0,0	0,0	
Other current liabilities	5,4	6,0	
Total current liabilities	115,1	125,3	
Total shareholders' equity and liabilities	2.284,0	2.302,1	

Disciplined investment grade financial policy, strong liquidity profile, fully funded, limited exposure to macro

#### **Debt & Liquidity Position** (in € m)

Instrument	Amount	Drawn	Available
Bonds (on-loan agreement)	1.000,0	1.000,0	-
RCF (ESG-linked)	300,0	-	300,0
EIB loans	244,4	244,4	-
Term Loan (ESG-linked)	225,0	225,0	-
Other	3,7	3,7	-
Total gross debt	1.773,1	1.473,1	300,0
Cash & Eq	92,3	-	92,3
Net debt and liquidity available	1.3	80,8	392,3

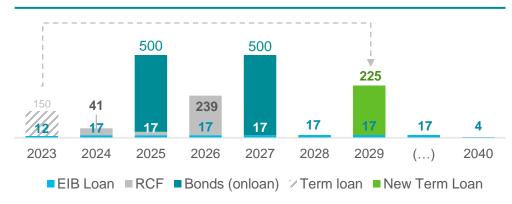
Rating S&P

BBB-

stable outlook (Affirmed on Oct 2023) Available liquidity

€ 392,3m

#### Maturity profile (in € m)



Avg. Financial cost

1,94%

(85% at fixed rate)

Avg. debt maturity 3,8y

#### **2023 Financing Milestones**

- Fully funded and excellent liquidity position to cover business financial needs together with own cash generation
- Redexis waived the drawdown of €75m available under the ESG-linked term loan signed in June 2022 to optimise financial cost and structure, given current liquidity position covers funding needs
- Commitment to ESG: improvement of Moody's ESG rating and fulfilment of KPI features of the ESG-linked facilities allowing to enhance the financial cost
- S&P rating affirmed on September 2023: BBB- outlook stable, complying with Redexis financial policy

### **Ratings**



Stable IG credit rating affirmed, sustained improvement on ESG rating

**CREDIT RATING** 

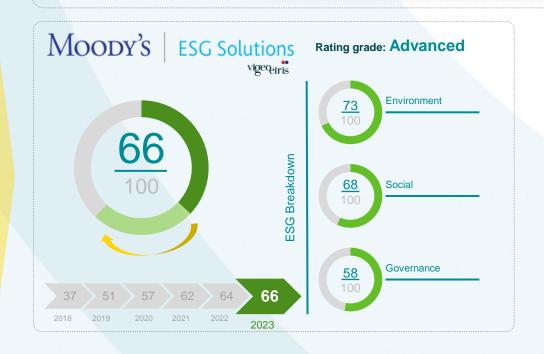
**S&P Global** Ratings

BBB-

Our stable outlook on Redexis captures:

- Our view that the company will continue to adhere to its disciplined financial policy that prioritizes preserving credit quality
- Our expectation that **management will pursue a clear deleveraging trend** such that the company consolidated FFO to debt is close to 12% **as it approaches the next regulatory period in 2026**
- The Spanish regulatory framework not changing until the next reset
- Redexis being able to achieve the EBITDA trajectory embedded in our base-case scenario, underpinned by a gradual recovery in gas demand.

ESG RATING





### Redexis commitment to ESG

# **\***

Stable IG credit rating affirmed, sustained improvement on ESG rating

## General

- Redexis Foundation 3rd Call for Proposals for NGOs for the improvement of energy efficiency and quality of life
- Donation to Emergency Committee to help victims of Turkey, Syria and Morocco earthquakes
- Published 2<sup>nd</sup> Integrated Report, and reported to stakeholders
- Completed the ESG audit by GRESB scoring 95, maintaining 2022 score
- · Moody's ESG rating: maximum award "Advanced", enhancing financial conditions of "ESG-linked" facilities
- Sustainability Committee: to monitor and coordinate ESG actions throughout the company
- · Redexis conducted a satisfaction survey, reaching clients, users and customers
- Redexis Foundation 1st edition of Energia'26 "Study Scholarships" for children of Redexis' employees

#### **Environment**

- Audits verification of ISO 14001:2004 and ISO 50001:2018
- Carbon footprint 2022 obtained and registered in Ministry. Verification of GHG completed, in compliance with ISO 14064 in its scope 1,2 and 3
- Carbon Footprint decreased 2022 by 0,2% (Kg CO2 emitted /Km) vs 2021.
- Low CO2 emissions vehicle fleet
- Redexis Foundation participates in the reforestation initiative "Bosque de los Zaragozanos"

#### Social

- Verification of ISO 45001
- No casualties/serious accidents YTD
- Conducting psychosocial risk assessment and implementing mitigation plans
- Sustained decrease in accident average rates, on both frequency and severity index
- Redexis is recertified as a healthy company, obtaining a score of 90.5 out of 100.
- Extension of the initiatives under "Redexis Healthy" and "Employee Support" programs.
- Compliance with the 2023 Training Plan in health and safety, environment and energy management.







- 1. Highlights
- 2. Operational review
- 3. Financial review
- 4. Conclusions

### **Conclusions**





Selective growth on accretive and sustainable segments, including renewable gas



High cash generation, flexible and discretional CAPEX allocation



Cash devoted to deleverage, enhancing liquidity position



Commitment to stable investment grade credit rating



Implementing ESG throughout the organization, recognised in ESG ratings



- 1. Highlights
- 2. Operational review
- 3. Financial review
- 4. Conclusions

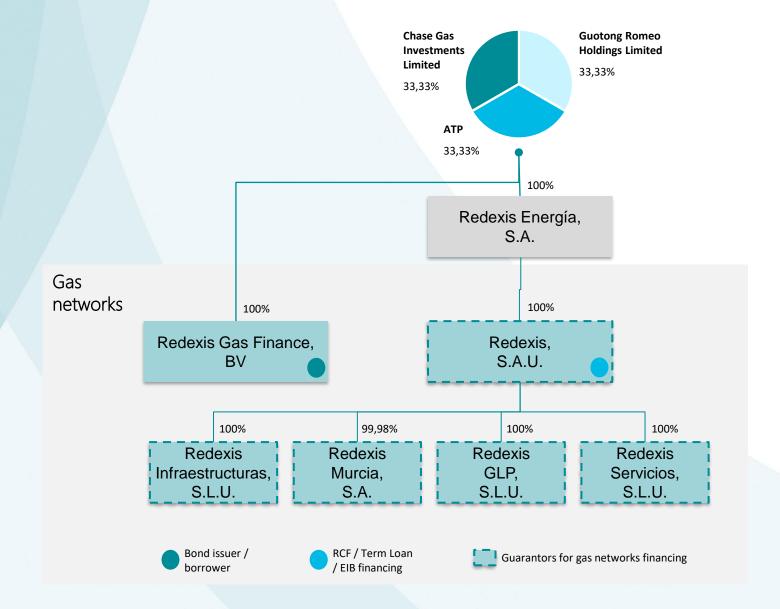
## **Cashflow IFRS**



Cash Flow IFRS (in € m)	FY 2022	FY 2023	%change
Cash flows from operating activities			
Profit for the year before tax	38,6	23,0	(40,4%)
Adjustments for:			
Depreciations and Amortisations	100,8	103,3	2,5%
Impairment losses on non-current assets	1,0	1,0	7,5%
Change in provisions	(0,4)	0,3	(167,1%
Government grants taken to income	(1,5)	(1,7)	11,8%
Finance income	(0,3)	(0,7)	145,5%
Finance costs	29,5	36,2	22,9%
Cash generated from operations	167,6	161,4	(3,7%
Changes in working capital	(12,1)	(8,9)	(26,3%
Inventories	(3,6)	0,2	(106,6%
Trade and Other Receivables	2,4	1,6	(32,5%
Other current assets	7,0	0,9	(87,1%
Trade and other payables	(19,3)	(15,5)	(19,6%
Other current liabilities	0,2	0,5	134,9%
Other non-current assets and liabilities	1,3	3,4	161,3%
Cash generated from operations	155,5	152,5	(1,9%
Interest and commissions paid	(26,8)	(33,9)	26,3%
Interest received	0,2	0,7	145,5%
Income tax paid	(8,4)	(4,6)	(45,5%
Net cash from operating activities	120,5	114,7	(4,9%
Cash flows from investing activities			
Payments for purchases of distribution and LPG assets in use	(18,8)	(1,4)	(92,6%
Payments for acquisition of property, plant and equipment and intangible assets	(93,5)	(90,1)	(3,7%
Net cash used in investing activities	(112,3)	(91,5)	(18,7%
Cash flows from financing activities			
Payments for acquisition of financial assets	(0,0)	(2,3)	n.a
Payments of loans and borrowings	(9,4)	(12,4)	(23,8%
Proceeds from loans and borrowings	76,3	4,7	n.a
Payments from the on loan agreement / bonds and other marketable securities	, -	, , , , , , , , , , , , , , , , , , ,	- %
Payments of lease liabilities	(2,2)	(2,1)	(6,6%
Dividends paid	(31,9)	( <del>_</del> , · /	(100,0%
Net cash from financing activities	32,8	(12,0)	(136,6%
Net increase (decrease) in cash and cash equivalents	41,0	11,2	(72,7%
Cash and cash equivalents BOP	40,1	81,1	102,1%
Cash and cash equivalents at EOP	81,1	92,3	13,8%

### **Organizational chart**





At the end of 2023, a process of corporate reorganisation was initiated to separate regulated gas network activities and future renewable gas production activity which is not part of the existing bond perimeter on gas networks. As a result of this corporate reorganisation, the shares of Redexis, S.A.U. are now wholly owned by its parent company Redexis Energía, S.A., which is therefore the sole shareholder of Redexis, S.A.U..